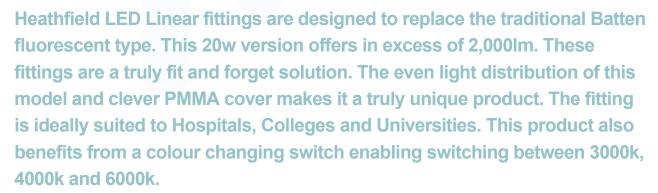


20w 4ft Single Elm led linear batten range

Features In Brief:

- 1. Energy saving exceeding 70%
- 2. Even light distribution
- 3. Colour changing chip
- 4. Boke isolated driver
- 5. Custom design light guide cover
- 6. High lumen output
- 7. >50,000hrs (see website for details)
- Emergency and sensor versions are also available >10,000hrs (see website for details)
- 9. Flicker Free



Part Number	Colour	Luminous Flux
HBATT120/6K/ELM	6000K	2,200 lm
HBATT120/4K/ELM	4000K	2,070 lm
HBATT120/3K/ELM	3000K	1,900 lm

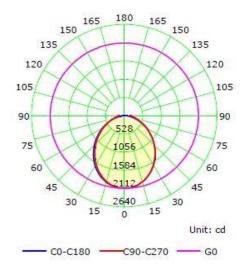


Elm linear led batten Product Features

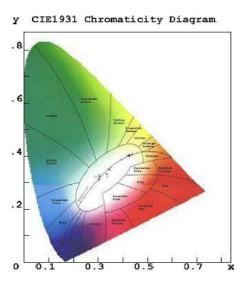
20w Range

Item	HBATT120/6K/ELM	HBATT120/4K/ELM	HBATT120/4K/ELM
Equivalent	4ft Single batten fitting	4ft Single batten fitting	4ft Single batten fitting
Total power consumption	20W	20W	20W
Colour	Daylight	Cool white	Warm white
Colour temperature	6000K	4000K	3000K
Life time	>50,000 hrs (>10eme)	>50,000 hrs (>10eme)	>50,000 hrs (>10eme)
Operating temperature	-10°C to + 25°C	-10°C to + 25°C	-10°C to + 25°C
Dimensions (mm)	1178 x 205 x 87	1178 x 205 x 87	1178 x 205 x 87
Lumens	2,200lm	2,070lm	1,900lm
Certificates	CE, RoHS,WEEE	CE, RoHS,WEEE	CE, RoHS,WEEE
Power factor	>90	>90	>90
CRI	80	80	80
Beam angle	°120	°120	°120

Light distribution diagram



Chromaticity plot



Unit O, Westmead Ind Est, Westmead Drive, Swindon, Wiltshire, SN5 7YT ${f T}$ 01793 617376 | ${f E}$ info@heathfieldled.co.uk | ${f www.heathfieldled.co.uk}$